# Panel Profile Selection Tool

Longer lead times may apply on certain profiles. Check with your sales rep for details.

#### CENTRAL STATES MANUFACTURING, INC. METAL BUILDING COMPONENTS

# RESIDENTIAL

#### PANEL-LOC PLUS™



#### **HORIZON-LOC™**




#### M-LOC<sup>™</sup>







#### **CENTRAL-SNAP®**



# AGRICULTURAL



#### HORIZON-LOC<sup>™</sup>



#### **BARNMASTER®**



#### PANEL-LOC™



## COMMERCIAL

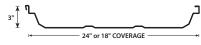
#### R-LOC<sup>™</sup>



#### M-LOC™



#### **CENTRAL SEAM PLUS®**



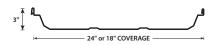
#### HORIZON-LOC™





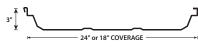


#### **CENTRAL-LOC®**



## ARCHITECTURAL

#### **CENTRAL SEAM PLUS®**



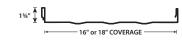
#### **CENTRAL-SPAN**<sup>™</sup>



#### **PRECISION-LOC®**

# CENTRAL-LOC®

#### **CENTRAL-SNAP®**



# SUBSTRUCTURAL STEEL