Precision-Loc®

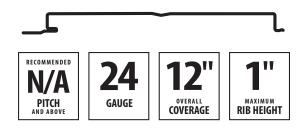
Soffit and Wall Panel



An effective and versatile soffit and fascia panel

Precision-Loc is a concealed-fastener panel with clean lines that complement a building's eaves and walls. The 12" width offers flexibility in design and is available in solid or vented, with a flat appearing finish or with one stiffening groove.

- Excellent 1" deep soffit panel.
- 12" wide panel with interlocking seam.
- Smooth finish or with one "V" groove.
- Fastens directly to the sub-structure.
- Flurinated Polymer (FEVE) paint system.

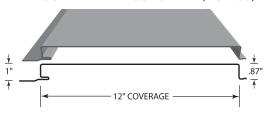




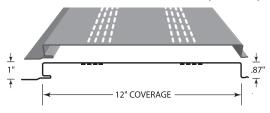
CENTRALSTATESCO.COM

Choose the panel that best fits your project.

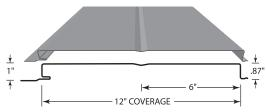
1" SOFFIT PANEL - SOLID FLAT (NO RIBS)



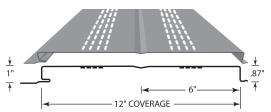
1" SOFFIT PANEL - VENTED FLAT (NO RIBS)*



1" SOFFIT PANEL - SOLID WITH ONE RIB



1" SOFFIT PANEL - PERFORATED WITH ONE RIB*



MINIMUM SPECIFICATIONS

FOR PRIME PAINTED PANELS

GAUGE

24 ga.

STEEL THICKNESS

0.023"

PAINT THICKNESS

Top coat paint: .70 mil Top coat primer: .30 mil Bottom coat backer: .35 mil Bottom coat primer: .35 mil

TOTAL THICKNESS

0.0247"

RUST PROTECTANT SUBSTRATE

Galvalume® AZ50

STEEL STRENGTH

50,000 PSI min

PAINT SYSTEM

Flurinated Polymer (FEVE)

WARRANTY

Lifetime limited paint adhesion 30-yr. chalk and fade 50-yr. Galvalume perforation*

Find more information at centralstatesco.com

^{*} Due to the penetration of the steel's protective coating, vented profiles are subject to rust and not covered by a perforation warranty.